

# HSEUreg04801

## **DIN Rail**

## **Made in Germany**

## 480W Programmable DC Power Supply

### **Short Specification:**

- Metal housing
- 90% efficiency
- -25℃...+60℃ full output power
- Natural convection
- Galvanic insulated
- Continuous short circuit protected
- Overload (OVP) & low voltage protected
- Soft start & auto-recovery
- Hold up time >50ms
- No base load required

- Analogue interface 0-10Vdc/0-20mA/4-20mA(option)
- External shutdown
- Sense control
- Series & parallel operation
- DIN Rail 35mm & wall mount
- Screw terminals AWG20...AWG6
- · High reliability, shock & vibration proof
- 24 hours burn in test
- EMI/EMS EN61000-6-2,3, EN55022 class B
- IEC(EN)60950-1 in accordance to cUL60950/16950

Available outputs: 0...18V, 0...30V, 0...50V, 0...90V, 0...130V, 0...180V, 0...240V













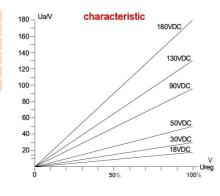


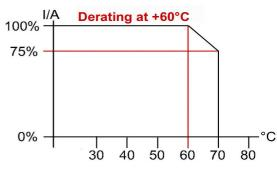
In accordance with IEC60950-1



AC Input			, 4763Hz , 25				
AC Input Rating	115Vac<8.8A 230Vac<4.3A 250Vdc<2.4A 375Vdc<1.6A						
Rated DC Voltage	015V	030V	050V	090V	0130V	0180V	0240V
Overvoltage Protection	18Vdc	35Vdc	59Vdc	105Vdc	150Vdc	210Vdc	280Vdc
Rated DC Current	26A	16A	10A	5.3A	3.7A	2.7A	2.0A
Power Boost -25+60℃ <1min.	28.6A	17.6A	11A	5.8A	4.1A	3.0A	2.2A
Max. DC Current +70℃	19.5A	12A	7.5A	4A	2.8A	2A	1.5A
Ripple Peak 230Vac 20MHz	40mVpp	50mVpp	100mVpp	150mVpp	200mVpp	300mVpp	400mVpp
Sense function	Compensati	ion 2V per lea	d load, protec	tive electrica	al separation ≤	60Vdc	
Remote Shutdown	protective e	lectrical sepa	ration ≤60Vdc				
Analogue Interface	see table, 4-	20mA availab	le option, prot	ective elect	rical separatio	n ≤60Vdc, wo	rk.res.=500Ω
Pmax	480W contin	nuous					
Derating	+60℃+70℃	€ 2.5%/ ℃					
Accurancy	< ± 1.5% Inte	erface					
Latency Interface	t.b.d.						
Load regulation	< ± 0.2% 0-1	00%					
Response Load Change	<1ms 10-100	<1ms 10-100%, 100-10%					
Base Load	None						
Efficiency 230Vac	90% typical	No.					
Short Circuit Protection	Continuous						
ldling-proof	Yes						
Temperature Control	Yes, thermal shutdown with auto recovery (+70℃, metering distance 10mm)						
Hold Up Time	> 50ms 230Vac						
Inrush Current	< 81A (230Vac)						
Softstart	100ms typical						
Cooling	Natural con	Natural convection					
Ambient Operating Temp.	- 25℃+70℃						
Ambient Storage Temp.	- 40°C+85°C						
Environment	Humidity 95% non-condensing @ 25℃, climate class . 3k3, pollution rate II						
EMI	EN55022 class B						
EMS	EN61000-6-2,3						
Safety	cUL60950, EN60950-1						
Safety class 1(A)	VDE0805, VDE0100						
Isolation Path	> 8mm						
Input / Output	Galvanic insulated						
Meantime By Failure (MTBF)	400000h (IEC61709)						
Dimensions (HxWxD)	130x200x114,5mm						
Weight	2900q						
Screw Terminals (In/Out)	AWG20AWG6 , 0.516mm² (76A @ 40℃)						

Interface	
Progamme [V]	010Vdc
Progamme [A]	020mA
Progamme [A]	420mA 1)
Shutdown	External
Sensing	2V lead load
1) option	

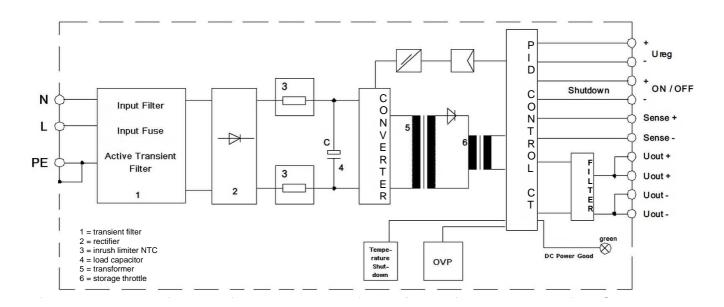




#### **Ordering Information:**

Output	Type (DIN-Rail standard)	Part Number	Option	Part Number	
018V	HSEUreg04801.18T	304.1051.001CA	Backplate kit	220.1002.001CA	
030V	HSEUreg04801.30T	304.1051.002CA	(wallmount)		
050V	HSEUreg04801.50T	304.1051.003CA	ADTW201	304.1090.001CA	
090V	HSEUreg04801.90T	304.1051.004CA	DC-repeater		
0130V	HSEUreg04801.130T	304.1051.005CA	420mA option	Ad 420 to the type number example: HSEUreg04801.15T420	
0180V	HSEUreg04801.180T	304.1051.006CA			
0240V	HSEUreg04801.240T	304.1051.007CA	Screw terminal plug	3520037 2pol. LS5,08 (package=10pcs)	



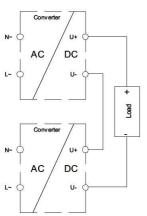


#### **Technical Description**

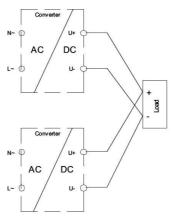
The HSEUreg-Series is a programmable switch mode power supply. Engineered and manufactured in by CAMTEC in Germany, it is designed for challenging applications like railway, drives, test-stands and machine-building. The HSEUreg provides a low Ripple-Noise, good Load-Regulation and high efficiency >90% (typ. @ 230Vac). High-end long life capacitors guarantee Hold-up-Time and extended lifetime of the power supply. Our HSEUreg-design starts complex loads easily. The internal control manages illegal operating conditions to prevent your system from failures. All HSEUreg power supplies are idling-proof and short circuit protected. Supply units of the same type and output voltage feature parallel or series operation.

The HSEUreg also features active high input transients with suppressor diodes, X2-capacitors and varistors. The design rules set value on extended interference immunity and safety. The PSU is engineered in accordance to EN60950-1 and EMC-compatibility to EN55022 class B.

#### Series Connection (fig.1)



#### Parallel Connection (fig.2)



Technical Information ADTW201 external DC-Repeater				
Input (le)	020mA, 420mA (max. 50mA)			
Voltage drop (Uw)	Uw>1.5V (le=20mA)			
Max. apparent ohmic resistance (Ra)	500R @ le=20mA			
Input Impedance (R)	R=Ra+Uw/IE			
Barrier Frequency (Fa)	Fa=5kHz (-3dB) with Ra=500R @ le=20mA			
Output	1:1			
Ripple / Noise	>0,5% with 20mA and Ra=500R			
Linear Failure	>0,03% / 100R			
Transient oscillation current	35uA			
Latency	150us 020mA, Ra=500R, 1090%			
Isolation Voltage Input/output	500V			
Operation Temperature	050℃			
Temperature Drift	Approx. 15ppm/K			
Weight	21g			
Ordering Information	Part No: 304.1090.001CA			

#### Series Connection (fig.1)


To increase output voltage equal HSEUreg can be connected in series. The control I/O should be galvanic insulated in the series mode. If not the minus main output is connected to the control I/O. Use our external option Isolating Transformer ADTW201 being validated with the HSEUreg. Be aware of safety norms if your target output voltage exceeds safety voltage.

#### Parallel Connection (fig.2)

To increase the output power up to 3 HSEUreg can be parallel connected. Advise using busbars to connect HSEUreg in parallel. Always use identical length and identical cross sections to the busbar.

#### **ADTW201 Isolating Transformer (option)**

The isolating transformer is used to galvanic isolate impressed current. The device is self powered. The input to output ratio is 1:1.





#### **Coating Option**

We offer the USEUIreg-series with optional coating. It is to be used in e.g. dusty, dirty, high humidity, or in awaiting quick temperature changes. Short circuit and corrosion at print board lines and at solder points can be prevented. The coat itself is a transparent acrylic resin. It is procured with a robotics varnishing machine.

ory tests are manufacturer.

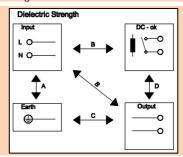
test in field.

Peters SL 1306 N-FLZ (transparent) IEC60216-1 2001, IPC-CC-830B, UL listed as permanent coating FileNo.: E80315, UL94V-0

Ordering Information: ad extension C to the complete type number: HSEUreq04801.180TC or HSEUreq04801T420C

Test	Time	Α	В	С	D	Type test and factor
Type Test	60s					conducted by the r
<b>Factory Test</b>						Do not repeat the t
Field Test	2s	2000Vac	2000Vac	500Vdc	500Vdc	Field test rules:

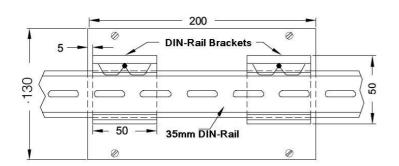
- a) Use approriate test equipment which apply the voltage with a slow ramp
- b) Connect L1 and N together, as well as all output poles
- Use only AC test-voltages with 50/60Hz. The output voltages is floating and has no ohmic reference to ground.
- d) If testing output voltages are ≥60Vdc remain to security directives.
   Use only isolated screw drivers to adjust output voltages.

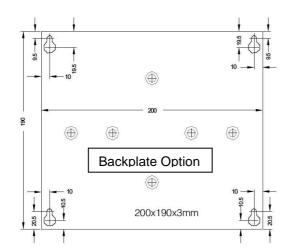


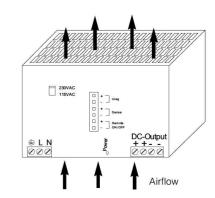
Terminal Connects:		
AC Main Input GND common N - wire L - wire	DC Mains Outputs DC + voltage DC + voltage DC - voltage DC - voltage DC - voltage	Inputs/Outputs Ureg = programmable voltage input Ureg = programmable current input SD = shut down input Sense = Sensing (compensation: 2V)

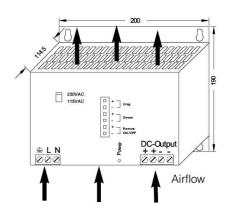
#### Mechanics & Installation of the HSEUreg

Stable metal/aluminium housing IP20. To allow adequate convection, a free air space of 50mm (top/bottom) and 5mm (sidewalls) is required; for active devices 15mm space from the sidewalls. For free air convection it is necessary to install the HSEUreg horizontal. You can use the DIN-Rail installation (equiped standard) with our patented 35mm DIN-Rail bracket according to EN60275. It is easy to mount/dismount while snaping it onto the 35mm DIN-Rail - any tools necessary. A wallmount backplate (option) is available, too

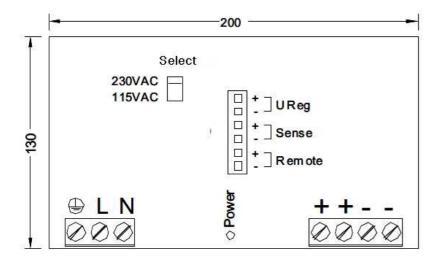


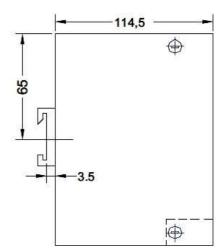












**Safety Instructions:** Please read all warnings and advices carefully before installing or operating the HSEUreg. Retain this operation manual always ready to hand. The HSEUreg must be installed by specialist staff only.

#### Installation:

- The HSEUreg is designed for systems fulfilling the safety norms of dangerous voltages/energy and fire prevention
- Installation is restricted to specialists only, make sure that the AC wire system is free of voltage
- 3.) Opening the HSEUreg, making any modifications to it, dismounting any screws from it, operating the HSEUreg out of specification and/or using it in appropriate area will unevitably result in loosing manufactureres guarantee; we decline taking any responsibility for risk of demages caused to someones health or to any installed system
- 4.) Attention: The HSEUreg has an internal input fuse. It is necessary to wire an automatic circuit braker to the line. We suggest to use a 16A-type with B-characteristic. It is verboten to operate the HSEUreg without protective earth wired. It essential to install a line switch before the HSEUreg.

#### Warnings:

Disregard these warnings can cause fire, electic shock, serious accident and death.

- Never operate the HSEUreg without Protective Earth Conductor
- Before connecting the HSEUreg to the AC wire system make all wires free of voltage and assure accidently switch on
- 3. Allow neat and professionel cabeling
- Never open nor try to repair the HSEUreg by yourself. Inside are dangerous voltages that can cause electric shock hazard.
- Avoid metal pieces or other conductive material to fall into the HSEUreg
- 6. Do not operate the HSEUreg under damp or wet conditions
- 7. It is verboten to operate the HSEUreg under Ex conditions or in Ex-Area

All parameters base on 5 minutes run-in @ full load / 25℃ / 230Vac 50/60Hz, as otherwise stated.