

Lixus-i PN 2048C **Intelligent Line Scan Camera**

he intelligent line scan camera Lixus-i PN 2048C is an autonomously functioning, inexpensive measurement and monitoring system with high resolution. The integrated, highly powerful signal processing system exactly evaluates each scan. It delivers measurement results, and it can filter these results as well as monitor defined deviations. It can intervene directly in the process via several outputs.

The electronically integrated shutter enables the achievement of very short exposure times. Fast and short events create an external impulse that

asynchronously triggers the camera. Several systems can be linked and synchronized.



High flexibility is achieved through a configurable signal processing core. The range of functions is regularly extended. User-friendly software for Windows® is used to select the functional modules and their parameters. When the modules have been set up and the settings have been stored, the camera works autonomously.

The camera Lixus-i PN 2048C has manual and automatic controllers for exposure time, gain and video offset (contrast adjustment). Thus it is capable of correcting object illumination, and it guarantees optimum adjustment of the sensor to signal processing.

Key Features

- Autonomous measuring and monitoring
- Integrated signal processing for evaluating each scan in real time
- High resolution (2,048 picture elements)
- Integrated electronic shutter
- Electrically separated digital inputs and outputs
- **Analog current interface**
- Sturdy, industrial strength design
- Asynchronously triggerable

Applications

- Measurement and monitoring of geometric dimensions (position, width, diameter)
- Edge detection for position and width measurement with threshold values that can be uniformly defined or set for each picture element and with different filtering methods
- Monitoring of surface faults, holes and tears in web materials (sheet metal, paper, foil, textiles, wood)
- Radial and axial measurement
- Fill level inspection
- Monitoring the presence of components (adhesives, coatings,
- Monitoring of the number of objects
- Web guiding monitoring
- Monitoring of the tolerance limits of a light intensity progression

Options and accessory

- Lens protector for IP 65
- Ready-made connection cable
- Lamps LixusLight
- Lenses, lens mount adapter

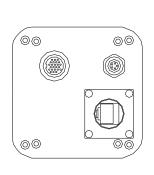


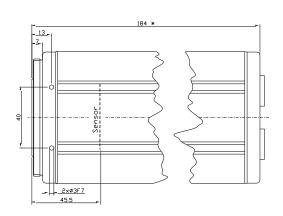
Technical Data

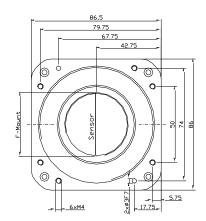
Sensor	CCD ¹⁾ , 2048 Pixel
	14 μm x 14 μm, Shutter
Sensing area	28.7 mm x 14 μm
Exposure time	5 μs 105 ms, intern or adjustable via synchronous input
Line scan Rate	Max. 2.380 Scans/s
Control (manually / automatically)	Exposure time, gain, offset (contrast) for a selected section
Interface	RS232 or RS422, up to 115 kBaud, opto-isolated
	Optional: separate RS232 connection for configuration on site
Inputs	3x digital, opto-isolated
Outputs	4x digital, opto-isolated, 3x digital with analog output
	Optional: 1x analog 4 mA 20 mA or 0 mA 20 mA, opto-isolated
Synchronization	external, asynchronously triggerable
	1 x input, opto-isolated
	1 x output, opto-isolated
Lens mounting	F-Mount (M42x1)
	Optional: Nikon – Bayonet
	Optional: Mamiya – Bayonet
Fastening	2 T-grooves with 2 M4 sliding blocks each,
	4 reference holes Ø3H7 for fitting pins,
	6x M4-screw tap holes on the front
Protection class	IP 65 with lens protector
Power supply	20 VDC 30 VDC
Power consumption	Approx. 8 W
Operating temperature	10 °C +40 °C

¹⁾ CCD = Charge Coupled Device

Mechanical Dimensions







 $Vers.\ 1.1\ (2013-10-08),\ 18-4000-01,\ Datasheet_LIXUS-i_PN_2048C_EN_V1.1.docx$