Innovation in Instrumentation Since 1977



Nova-Pro Stroboscope/Tachometer





Features

Ordering Information

Stroboscope and tachometer in one tool

deviations pursuant to Laser Notice No. 50 of June 2007

- Super bright LED's
- Integral/removable laser module
- Water and dust resistant IP54 enclosure
- 1/4" x 20 tripod mount
- Ergonomic one handed operation
- Removable rechargeable Li-ion battery

TTL compatible input/output (300, 500)

- Continuous AC operation available
- NIST certificate included (300, 500)

The *Nova-Pro* is a series of powerful portable visual inspection and speed measurement tools. We have combined all the features of our hand held LED stroboscopes together with a full function laser tachometer to create a compact, ergonomic and extremely powerful two in one predictive maintenance tool. The stroboscope light source is made up of twelve LED's

which are extraordinarily bright yet extremely efficient allowing cool continuous operation and extremely long battery life (up to 19 hours on a single charge). Continuous operation is also possible with the optional AC adapter.

Nova-Pro 100: Designed for simple stroboscopic stop motion inspection and RPM measurement applications. The integral laser module is an optional item that can be added to make the 100 a full featured non-contact tachometer.

Nova-Pro 300: Has all the features of the 100. It includes the integral laser module for tachometer mode or strobe trigger mode and adds a high contrast inverse blue LCD display with backlight and touch sensitive number pad (for setting flash rates quickly), ultra high intensity LED's for even more light output, memory for up to 10 preset flash rates, input and output jacks for external sensors or pulse repeater output and NIST calibration certificate.

Nova-Pro 500: Has all the features of the 300 and adds an additional standard battery pack, remote laser docking station, phase delay, time delay and virtual slow motion.

Typical Uses

- Visual running inspections of: Fan blades, motors, shafts, gears, rollers, webs, belts, sheaves, chains, sprockets and much more without having to shut down your process
- Diagnose alignment issues
- Determine speed of rotating equipment using strobe or built in laser tachometer
- Troubleshoot high speed automation processes by placing them in virtual slow motion
- Print quality inspection
- Textile processing inspection
- Phase reference for balancing

Remote Laser Dock - Remove
the laser module from the Nova-Pro
and insert it into the remote laser dock
with tripod mount. Plug the cable into
the external input jack (300, 500
models) and make measurements
in hard to reach or unsafe areas.

"Nova-Pro is compact, ergonomic

and extremely powerful"







Specifications	100	300	500	
Flash Range (FPM/RPM):	30 to 999,999			
Display:	6 digit numeric and 5 digit alphanumeric LCD reflective	touch keypad. High co	git alphanumeric LCD with ntrast blue background/ rs with backlight	
Accuracy/Resolution:	0.001%	of setting or ±1 lsd/6 digit	s to 0.001	
Light Source:	12 LED Array	12 High Out	put LED Array	
Flash Duration:	Adjusta	ble to 14 degrees/1000 μ	secs max	
Light output:	3400 Lux @ 6000 FPM, 12 inches (30.48cm), 2° duty cycle, Max light output: 24,000 Lux		12 inches (30.48 cm), 2° at output: 30,000 Lux	
Color Temperature:		approx. 6200°K		
External Triggers in/out:	N/A	TTL (12Vdc Max) Input. P	rovides 3.3 Vdc TTL output	
Tachometer Mode:	0-999,999 RPM with integral laser (Optional) 0-999,999 RPM with integral laser or external input			
Programmable Memory:	N/A Yes (10 set points)			
Internal Phase Shift:	N/A Yes			
Phase Delay - degrees:	N/A		-360.0 to 345.0 degrees	
Time Delay - milliseconds:	N/A -50.000 to 50.000 ms			
Virtual RPM (Slow Motion):	N/A -60.0 to 60.0 VRPM			
Operating Time:	Standard battery pack: 9.5 hours typical (6000 FPM, 2° duty cycle) Hi-capacity battery pack (optional): 19 hours typical (6000 FPM, 2° duty cycle)			
Power Supply (Battery):	Removable/rechargeable Standard Li-Ion battery pack with 115/230 50/60Hz recharging station Removable/rechargeable Standard Li-Ion battery packs (Qty. 2) with 115/230 50/60Hz recharging station			
Power Supply (A/C):	115/230 Vac 50/60Hz AC adapter with 6 foot (2M) cable and interchangeable outlet adapters (Optional)			
Weight:	1.4 Lbs. (635 grams) with Standard battery			



AC Power Adapter - The 115/230 AC power adapter allows for continuous operation. Included with certain models or may be ordered separately.



Size (H x W x D):

Housing material/rating:

Battery Recharging Station

Accessories	
<u>Item</u>	Part No.
1. Standard Li-ion battery pack	6281-010
2. Hi-capacity Li-Ion battery pack	6281-011
3. Battery charging station 115/230 Vac, 50/60 Hz	6281-012
4. Laser module	6281-020
5. Remote laser dock and blanking panel	6281-021
6. AC power adapter 115/230, 50/60Hz	6281-015
7. Deluxe water tight carry case	6281-031
8. T-5 reflective tape	6180-070
9. Miniature tri-pod with 1/4" x 20 stud	6180-040

1.5 Lbs. (680 grams) with Hi-capacity battery

9.5 x 3.75 x 5.5 in. (241 x 95 x 140mm)

ABS/IP54

ItemDescriptionPart No.Nova-Pro 100100 Strobe, standard battery, recharging station with interchangeable wall plugs and manual6241-010Nova-Pro 100 KitSame as above with plastic latching carry case6241-011Nova-Pro 300300 Strobe, laser module, standard battery, recharging station with interchangeable wall plugs, NIST cert and manual6243-010Nova-Pro 300 KitSame as above with plastic latching carry case6243-011Nova-Pro 500500 Strobe, laser module with remote laser dock, (2) standard batteries, recharging station with interchangeable wall plugs, NIST cert and manual6245-010Nova-Pro 500 KitSame as above with deluxe die cut foam lined water tight plastic carry case6245-011Nova-Pro 100 AC100 Strobe, 115/230 Vac adapter with interchangeable wall plugs and manual6241-020Nova-Pro 300 AC KitSame as above with plastic latching carry case6241-021Nova-Pro 300 AC KitSame as above with plastic latching carry case6243-020Nova-Pro 300 AC KitSame as above with plastic latching carry case6243-020

2 Contact us: Ph: 800-999-3390 Fax: 603-886-3300 www.monarchinstrument.com sales@monarchinstrument.com contact us: Ph: 800-999-3390 Fax: 603 -886-3300 www.monarchinstrument.com sales@monarchinstrument.com 3

Features

Bright, uniform light pattern

Lightweight industrial design • 12 button keypad makes entering flash rates extremely quick (DBL, PBL models)

Continuous, 24/7 operation (PBL)

Diagnostic inspection and RPM checks Digital LCD backlit display (DBL, PBL) Tripod mounting bushing (1/4"-20) in handle

NIST certificate included with DBL and PBL



The Nova-Strobe LED family of rugged industrial stroboscopes provide an extremely bright, uniform light output for performing stop motion diagnostic inspection and RPM measurements. The twelve LED light source is extremely efficient which means long battery life and continuous cool operation. A wide operating range of 30-500,000 flashes per minute covers all applications. The Basic BBL is designed for simple stop motion inspection and RPM measurement applications. The Deluxe DBL adds internal phase shifting, memory for up to 5 preset flash rates, NIST calibration certificate and tachometer mode for speed measurements up to 500,000 RPM using optional remote sensors or TTL pulse input/output. The top of the line Phaser PBL has all the features of the DBL and adds external phase delay, time delay and virtual RPM mode. The PBL will also run continuously, 24/7 with the power supply/recharger. Each unit is available stand alone or as a kit.







	DDI	DDI	DDI
Specifications	BBL	DBL	PBL
	Basic	Deluxe	Phaser
Flash Range (FPM/RPM):		30-500,000	
Display:	6 Digit	Numeric and 5 Digit Alphanun	neric LCD
Accuracy/Resolution:	0.01%	0.002% of setting or ±1 lea	st significant digit/0.01 FPM
Light output:	4200 Lux @ 6	5000 FPM, 12 inches (30.48cm Max light output: 27,000 Lux	" ' '
Flash Duration:	Adjus	stable to 14 degrees /3000µse	cs max
Light Source:		12 LED Array	
Color Temperature:		~6200°K	
External Triggers in/out:	N/A TTL (24Vdc Max) Input. Provides 3.3 Vdc TTL output		
Tachometer Mode:	N/A 0-500,000 RPM (Use with optional remote sensor)		
Programmable Memory:	N/A Yes		
Internal Phase Shift:	N/A	N/A Yes	
Phase Delay - Degrees:	N/A		0.1 to 359.9 degrees
Time Delay - milliseconds:	N/A 0.01 to 1000 msec.		0.01 to 1000 msec.
Virtual RPM (Slow Motion):	N/A 0-200 VRPM		0-200 VRPM
Operating Time:	8-10 hours typical @ 1800 FPM FPM		8-10 hours typical @ 1800 FPM with batteries or contin- uous using power supply
Power Supply:	Internal NiMH rechargeable batteries with 115/230 50/60Hz recharger Internal NimH rechargeable batteries or continuous using 115/230 50/60 Hz Vac power supply/recharger		
Weight:		1.9 Lbs. (860g)	
Size (L x W x H):	Body: 9" x 3.66" x 3.56" (229 x 93 x 90 mm); Reflector Housing: 4.8" (122 mm) dia.; Handle: 4.254" (108 mm long)		

Ordering Information		
Item	Description	Part No.
Nova-Strobe BBL	BBL Strobe, universal 115/230 recharger with interchangeable wall plugs and manual	6230-010
Nova-Strobe BBL Kit	Same as above with plastic latching carry case	6230-011
Nova-Strobe DBL	DBL Strobe, universal 115/230 recharger with interchangeable wall plugs, manual and NIST Cal	6231-010
Nova-Strobe DBL Kit	Same as above with plastic latching carry case	6231-011
Nova-Strobe PBL	PBL Strobe, universal 115/230 power supply/recharger with USA and Euro cables, manual and NIST Cal	6232-010
Nova-Strobe PBL Kit	Same as above with Deluxe water tight plastic carry case	6232-011

Accessories	compatible	with all	Nova-Strobes)	
ALLESSUITES	Compatible	with an	NOVa-Strobes	

Item	Part No.
1. Remote Optical Laser Sensor	6180-029
2. Splash Proof Cover	6280-041
3. Protective Rubber Cover	6280-048
4. Reflective Tape, 5" roll x 1/2"	6180-070
5. Pulse input/output cable (BNC)	6280-037
6. Standard Latching Carry Case	6280-040
7. Deluxe Water Tight Carry Case	6280-049









The PLS Pocket LED Stroboscope is a compact, rugged, light weight device that provides a super bright, uniform light output for performing visual diagnostic inspection and RPM measurements. The silent cool running LED's are extremely energy efficient providing up to $5\,$ hours of operation on a single charge. The PLS has a wide operating range of 30-300,000 flashes per minute which covers most industrial applications. Additional features include external input for remote triggering or tachometer mode, pulse output, memory for up to 5 preset flash rates, NIST calibration certificate, tachometer mode for speed measurements up to 300,000 RPM using optional remote sensors and TTL pulse output.

Features

- Energy efficient with long battery life
- Extremely bright, uniform light
- Quiet/Cool operation
- No lamp replacements
- Diagnostic inspection and RPM checks
- Compact size

- Lightweight
- Digital LCD backlit display
- Tripod mounting bushing (¼"-20)
- CE marked, RoHS compliant
- NIST certificate included
- Intuitive one hand operation



Specifications

Display:	LCD display with 6 numeric 0.506 inch (12.85mm) high digits and 5 alphanumeric 0.282inch (7.11mm) high digits
Indicators:	Battery level, On Target, Select, TACH, and EXT icons
Memory:	Last setting before power down is remembered and restored on next power up. 5 user settable memory locations
Flash Duration:	Adjustable 0.5 to 2500 microseconds or 0.1 to 14 degrees of rotation (auto adjusts with flash rate)
Power:	Battery powered: Internal Li-Ion rechargeable batteries 3.6Vdc
Light Source:	7 LED Array
Light Output:	2000 Lux at 6000 FPM 12" (30.48cm) from lens 2° duty cycle Max light output: 8300 Lux
Color Temp:	approx. 6200°K
Run Time:	5-6 hours typical at 6000 FPM, and 2° duty cycle with fully charged batteries
Charge Time:	4-5 hours typical with supplied charger
Weight:	0.6 lbs. (0.27kg) including batteries
Dimensions:	7.75" x 2.75" x 2.3" (197 x 70 x 58 mm)

Internal Mode:	
Flash Range:	30-300,000 FPM (Flashes per minute) 0.5 to 5000Hz
Flash Rate Accuracy:	0.005% of setting or ± last digit
Flash Rate Resolution:	0.01 to 1 FPM (menu selectable), 0.1 FPM resolution above 9,999.99 FPM, 1 FPM resolution above 99,999.9
External Modes:	
Flash Range:	0-300,000 FPM (Flashes per minute) 0 to 5000Hz
Tachometer Mode:	30 to 300,000 RPM
Accuracy:	$\pm 0.005\%$ of reading or \pm last digit
Display Update Rate:	0.5 second typical above 120 RPM
Trigger to Flash Delay:	~15 μsec
External Input:	2.5V to 12V peak pulse 500 nanosec min pulse width, positive or negative edge triggered (menu selectable)
Pulse In to Out Delay	<0.2µsec
Output Pulse:	3V pulse. One pulse per flash in internal mode. Mimics input pulse in external mode

Description		Part No.
PLS	Pocket LED Stroboscope, universal 115/230 VAC recharger with interchangeable wall plugs, manual and	6235-010
	NIST calibration certificate	
PLS Kit	Same as above with die cut foam lined latching carry case	6235-011
PLS Kit Plus	Same as PLS Kit above. Also includes ROLS-P Remote Optical Sensor for triggering flash or for use as a laser tachometer	6235-012
	<u>Accessories</u>	
Pouch	Protective carry pouch with belt hook	6280-073
LBC-U	Lithium Battery Charger 115/230 VAC recharger with interchangeable wall plugs	6280-027
BAT-PLS	Replacement Li-lon battery pack	6280-074
ROS-P	Remote Optical Sensor with 1/8" phone plug connector, 8 foot cable and 12 inches of reflective tape	6180-057
ROLS-P	Remote Optical Laser Sensor with 1/8" phone plug connector, 8 foot cable and 12 inches of reflective tape	6180-029
T-5	T-5 reflective tape, 5 foot roll x $1/2$ " wide	6180-070
CC-13	Latching carry case for PLS	6280-072

Ph: 800-999-3390 Fax: 603-886-3300 Fax: 603-886-3300 4 Contact us: www.monarchinstrument.com sales@monarchinstrument.com Contact us: Ph: 800-999-3390 www.monarchinstrument.com sales@monarchinstrument.com 5



Features (all models)

- Internal rechargeable batteries or AC powered models
- Lightweight (Less than 2.0 pounds) for easy handling
- Continuous cool operation
- Tripod mountable

Nova Strobe DAX and DBX also add:

- NIST Traceable Calibration Certificate
- Internal phase shifting for easy reference target viewing
- Tach mode, speed measurement up to 250,000 RPM
- Power for optional sensors
- Pulse repeater output

Nova-Strobe x - The standard for high intensity multi-function portable stroboscopes. Models are available with digital displays, battery or AC power, and a useful range of features which provide unmatched performance and value. Four models range from the Nova-Strobe **DBX** Deluxe, the most versatile battery powered digital stroboscope with internal phase shifting, down to the Nova-Strobe **BAX** Basic, the most cost effective AC powered digital stroboscope.

Both the battery powered Nova-Strobe **DBX** and AC powered Nova-Strobe **DAX** provide a range of 30 to 20,000 flashes per minute and an accuracy of ±0.002% of setting. Flash rates are easily adjusted to fractional RPM by a coarse/fine control knob. Individual TTL compatible input and output jacks are provided for 'daisy chaining' of multiple strobes, triggering from an external source, or providing a trigger signal to external equipment.

Both **DBX** and **DAX** provide internal phase shifting to keep the target precisely in view. Both provide x2 and ÷2 capability for distinguishing actual RPM from harmonic frequencies. In addition, 9 user programmable memory flash rates for repetitive measurements and storage of the last flash rate measured are included.









Specifications	DBX Deluxe Battery	DAX Deluxe AC	BBX Basic Battery	BAX Basic AC
Range Flashes/Minute:	30-20,0	00 FPM	30-10,00	00 FPM
Display:		6 Digit Numeric and 5	Digit Alphanumeric LCD	
Accuracy/Resolution:		0.002% of setting or ± 1 leas	st significant digit / 0.01 FPM	
Flash Energy/Duration:		230 mJoule up to 3	450 FPM / 8-20μsec	
Average Power-Watts:		>13W abov	e 3450 FPM	
Flash Tube & Life:	High Power Xenon, 100 million flashes typical			
External Triggers - in/out: (1/8" (3.5mm) phone jack)	TTL (24Vdc Max) Input. Provides 3.3Vdc TTL output N/A			
Tachometer Mode:	5-250,000 RPM -Use with	5-250,000 RPM -Use with optional remote sensor		' A
Programmable Memory:	Yes			′ A
Internal Phase Shift:	Yes	Yes Yes		'A
Operating Time:	2 hours typical @ 1800 FPM	Continuous	2 hours typical @ 1800 FPM	Continuous
Power Supply:	Internal NiMH rechargeable batteries	115 Vac, 50-400Hz or 230 Vac, 50-400Hz	Internal NiMH rechargeable batteries	115 Vac, 50-400Hz or 230 Vac, 50-400Hz
Weight:	1.9 lbs. (0.86 kg)	1.5 lbs. (0.68 kg)	1.9 lbs. (0.86 kg)	1.5 lbs. (0.68 kg)
Size (L x W x H):	Body: 9" x 3.66" x 3.56" (229 :	x 93 x 90mm); Reflector Housi	ng: 4.8" (122mm) diameter; Ha	ndle: 4.25" (108mm) long

Item	<u>Description</u>	Part No.
BAX 115	Basic 115Vac powered xenon Strobe	6206-010
BAX 115 Kit	Same as BAX 115 plus latching carry case and spare lamp	6206-011
BAX 230	Basic 230Vac powered xenon Strobe	6206-012
BAX 230 Kit	Same as BAX 230 plus latching carry case and spare lamp	6206-013
BBX 115/230	Basic xenon Strobe, battery powered, with 115/230 Vac recharger with interchangeable plugs	6207-012
BBX 115/230 Kit	Same as BBX 115/230 plus latching carry case and spare lamp	6207-013
DAX 115	Deluxe 115Vac powered Strobe with NIST certificate	6203-010
DAX 115 Kit	Same as DAX 115 plus latching carry case and spare lamp	6203-011
DAX 230	Deluxe 230Vac powered Strobe with NIST certificate	6203-012
DAX 230 Kit	Same as DAX 230 plus latching carry case and spare lamp	6203-013
DBX 115/230	Deluxe Strobe, battery powered, with 115/230Vac recharger with interchangeable plugs and NIST certificate	6204-012
DBX 115/230 Kit	Same as DBX 115/230 plus latching carry case and spare lamp	6204-013
	Accessories: See page 4 for compatible Nova-Strobe accessories	

The *Phaser-Strobe PBX* incorporates the unique design features of the Nova-Strobe DBX with an increased operating range of 30 to 50,000 flashes per minute, as well as external phase shifting. The unique digital adjustment knob can select the decade for adjustments so coarse and fine adjustments of flash rates are made quickly and with significantly better resolution than competitive units. The memory feature of the **Phaser-Strobe pbx** allows nine flash rates to be stored - displayed in flashes per minute or flashes per second. **Phaser-Strobe PBX** operates with internal rechargeable batteries or continuously from AC line power with the power supply/recharger.

Features:

- Phase Shift adjustable as phase angle or time
- Virtual RPM mode provides slow motion viewing for high speed events
- Store and recall nine memory settings
- TTL compatible input/output jacks
- NIST traceable certificate included



Specifications

Flash Range:	30-50,000 FPM (flashes/minute) 0.5-830 FPS (flashes/sec.) (Hz)
Accuracy:	±0.002% of setting ± least significant digit
,	
Digital Adjustment Knob:	36 detents per revolution and blinking decade selection
Flash Rate Resolution:	0.01 to 1.0 FPM (menu selectable)
Operating Time:	2 hours typical @ 1800 FPM or continuous AC power
Phase Delay:	0.1 to 359.9 degrees
Time Delay:	0.01 to 1000 msec.
Virtual RPM (Slow motion):	0-200 VRPM
Flash Energy (Typical):	230 mJoule up to 3450 FPM
Flash Duration (Typical):	8-20 μsec
Average Power:	11W @ 3000 FPM; > 13W @3450 FPM
Tachometer Mode:	5-250,000 RPM from external trigger
External Input:	Input pulse - 0.5 μsec min, TTL to 24V max (1/8" phone plug)
Trigger Output/Remote Sync:	3.3V TTL compatible 40 µsec pulse positive/negative
Power:	Internal rechargeable NiMH batteries with AC power supply/recharger
Weight:	1.9 lbs. (0.85 kg) including batteries

Ordering Informat	ion	
Item	Description	Part No.
PBX 115/230	Strobe with PSC-pbxU 115/230 power supply/recharger, manual and NIST certificate.	6210-020
PBX 115/230 Kit	Same as above with deluxe water tight foam lined carry case.	6210-021

VBX Vibration Strobe

 ϵ

The *VBX Vibration Strobe* is uniquely designed to provide precise, instantaneous synchronization to a number of data collectors and FFT analyzers triggered by an accelerometer. Built for portable applications, the VBX is the perfect lightweight phase analysis tool. VBX allows for the measurement of phase without stopping the machinery to install reflective tape. Phase analysis is quick and accurate using the filter bandwidth selector and the relative phase adjustment. Unique "Tracking Filter" maintains phase lock to input pulse. VBX can power and be triggered by accelerometers with or without data collectors.

Features:

- Compatible with CSI and SKF analyzers
- Direct triggering from accelerometers
- Tracking filter maintains phase lock
- NIST traceable certificate included

Specifications

Flash Range: 30-50,000 FPM (flashes/minute) 0.5-830 FPS (flashes/sec.) (Hz) Accuracy: ±0.002% of setting ± least significant digit 36 detents per revolution and blinking decade selection Flash Rate Resolution: 0.01 to 1.0 FPM (menu selectable) Operating Time: 2 hours typical @ 1800 FPM or continuous AC power Phase Delay: Tracking Filter: Selectable Wide and Narrow Bandwidths. Filter may not lock below 100 FPM Time Delay: 0.01 to 1000 msec. Virtual RPM (Slow motion): Flash Energy (Typical): 230 mJoule up to 3450 FPM Flash Duration (Typical): 8-20 µsec Average Power: 11W @ 3000 FPM; > 13W @3450 FPM Tachometer Mode: External Input: Input pulse - 0.5 µsec min, TTL to 24V max (1/8" phone plug) 3.3V TTL compatible 40 µsec pulse positive/negative Power: Weight: 19 lhs (0.85 kg) including hatteries		
Digital Adjustment Knob:36 detents per revolution and blinking decade selectionFlash Rate Resolution:0.01 to 1.0 FPM (menu selectable)Operating Time:2 hours typical @ 1800 FPM or continuous AC powerPhase Delay:0.1 to 359.9 degreesTracking Filter:Selectable Wide and Narrow Bandwidths. Filter may not lock below 100 FPMTime Delay:0.01 to 1000 msec.Virtual RPM (Slow motion):0-200 VRPMFlash Energy (Typical):230 mJoule up to 3450 FPMFlash Duration (Typical):8-20 μsecAverage Power:11W @ 3000 FPM; > 13W @3450 FPMTachometer Mode:5-250,000 RPM from external triggerExternal Input:Input pulse - 0.5 μsec min, TTL to 24V max (1/8" phone plug)Trigger Output/Remote Sync:3.3V TTL compatible 40 μsec pulse positive/negativePower:Internal rechargeable NiMH batteries with AC power supply/recharger	Flash Range:	30-50,000 FPM (flashes/minute) 0.5-830 FPS (flashes/sec.) (Hz)
Flash Rate Resolution: Operating Time: 2 hours typical @ 1800 FPM or continuous AC power Phase Delay: O.1 to 359.9 degrees Tracking Filter: Selectable Wide and Narrow Bandwidths. Filter may not lock below 100 FPM Time Delay: O.01 to 1000 msec. Virtual RPM (Slow motion): O-200 VRPM Flash Energy (Typical): Plash Duration (Typical): 8-20 μsec Average Power: 11W @ 3000 FPM; > 13W @3450 FPM Tachometer Mode: 5-250,000 RPM from external trigger External Input: Input pulse - 0.5 μsec min, TTL to 24V max (1/8" phone plug) Trigger Output/Remote Sync: Power: Internal rechargeable NiMH batteries with AC power supply/recharger	Accuracy:	±0.002% of setting ± least significant digit
Operating Time:2 hours typical @ 1800 FPM or continuous AC powerPhase Delay:0.1 to 359.9 degreesTracking Filter:Selectable Wide and Narrow Bandwidths. Filter may not lock below 100 FPMTime Delay:0.01 to 1000 msec.Virtual RPM (Slow motion):0-200 VRPMFlash Energy (Typical):230 mJoule up to 3450 FPMFlash Duration (Typical):8-20 µsecAverage Power:11W @ 3000 FPM; > 13W @3450 FPMTachometer Mode:5-250,000 RPM from external triggerExternal Input:Input pulse - 0.5 µsec min, TTL to 24V max (1/8" phone plug)Trigger Output/Remote Sync:3.3V TTL compatible 40 µsec pulse positive/negativePower:Internal rechargeable NiMH batteries with AC power supply/recharger	Digital Adjustment Knob:	36 detents per revolution and blinking decade selection
Phase Delay:0.1 to 359.9 degreesTracking Filter:Selectable Wide and Narrow Bandwidths. Filter may not lock below 100 FPMTime Delay:0.01 to 1000 msec.Virtual RPM (Slow motion):0-200 VRPMFlash Energy (Typical):230 mJoule up to 3450 FPMFlash Duration (Typical):8-20 µsecAverage Power:11W @ 3000 FPM; > 13W @3450 FPMTachometer Mode:5-250,000 RPM from external triggerExternal Input:Input pulse - 0.5 µsec min, TTL to 24V max (1/8" phone plug)Trigger Output/Remote Sync:3.3V TTL compatible 40 µsec pulse positive/negativePower:Internal rechargeable NiMH batteries with AC power supply/recharger	Flash Rate Resolution:	0.01 to 1.0 FPM (menu selectable)
Tracking Filter: Selectable Wide and Narrow Bandwidths. Filter may not lock below 100 FPM Time Delay: O.01 to 1000 msec. O-200 VRPM Flash Energy (Typical): Flash Duration (Typical): Average Power: 11W @ 3000 FPM; > 13W @ 3450 FPM Tachometer Mode: 5-250,000 RPM from external trigger External Input: Input pulse - 0.5 μsec min, TTL to 24V max (1/8" phone plug) Trigger Output/Remote Sync: Power: Internal rechargeable NiMH batteries with AC power supply/recharger	Operating Time:	2 hours typical @ 1800 FPM or continuous AC power
Time Delay: Virtual RPM (Slow motion): Plash Energy (Typical): Plash Duration (Typical): Average Power: 11W @ 3000 FPM; > 13W @3450 FPM Tachometer Mode: External Input: Input pulse - 0.5 μsec min, TTL to 24V max (1/8" phone plug) Trigger Output/Remote Sync: Power: O.01 to 1000 msec. 0.200 VRPM 8-20 μsec 11W @ 3000 FPM; > 13W @3450 FPM 5-250,000 RPM from external trigger Input pulse - 0.5 μsec min, TTL to 24V max (1/8" phone plug) 3.3V TTL compatible 40 μsec pulse positive/negative Internal rechargeable NiMH batteries with AC power supply/recharger	Phase Delay:	0.1 to 359.9 degrees
Virtual RPM (Slow motion): 0-200 VRPM Flash Energy (Typical): 230 mJoule up to 3450 FPM Flash Duration (Typical): 8-20 μsec Average Power: 11W @ 3000 FPM; > 13W @3450 FPM Tachometer Mode: 5-250,000 RPM from external trigger External Input: Input pulse - 0.5 μsec min, TTL to 24V max (1/8" phone plug) Trigger Output/Remote Sync: 3.3V TTL compatible 40 μsec pulse positive/negative Power: Internal rechargeable NiMH batteries with AC power supply/recharger	Tracking Filter:	Selectable Wide and Narrow Bandwidths. Filter may not lock below 100 FPM
Flash Energy (Typical): Flash Duration (Typical): Average Power: 11W @ 3000 FPM; > 13W @3450 FPM Tachometer Mode: 5-250,000 RPM from external trigger External Input: Input pulse - 0.5 µsec min, TTL to 24V max (1/8" phone plug) Trigger Output/Remote Sync: Power: 133V TTL compatible 40 µsec pulse positive/negative Internal rechargeable NiMH batteries with AC power supply/recharger	Time Delay:	0.01 to 1000 msec.
Flash Duration (Typical): Average Power: 11W @ 3000 FPM; > 13W @3450 FPM Tachometer Mode: 5-250,000 RPM from external trigger External Input: Input pulse - 0.5 µsec min, TTL to 24V max (1/8" phone plug) Trigger Output/Remote Sync: Power: Internal rechargeable NiMH batteries with AC power supply/recharger	Virtual RPM (Slow motion):	0-200 VRPM
Average Power: 11W @ 3000 FPM; > 13W @ 3450 FPM Tachometer Mode: 5-250,000 RPM from external trigger External Input: Input pulse - 0.5 µsec min, TTL to 24V max (1/8" phone plug) Trigger Output/Remote Sync: 3.3V TTL compatible 40 µsec pulse positive/negative Power: Internal rechargeable NiMH batteries with AC power supply/recharger	Flash Energy (Typical):	230 mJoule up to 3450 FPM
Tachometer Mode: 5-250,000 RPM from external trigger External Input: Input pulse - 0.5 μsec min, TTL to 24V max (1/8" phone plug) Trigger Output/Remote Sync: 3.3V TTL compatible 40 μsec pulse positive/negative Power: Internal rechargeable NiMH batteries with AC power supply/recharger	Flash Duration (Typical):	8-20 μsec
External Input: Input pulse - 0.5 μsec min, TTL to 24V max (1/8" phone plug) Trigger Output/Remote Sync: 3.3V TTL compatible 40 μsec pulse positive/negative Power: Internal rechargeable NiMH batteries with AC power supply/recharger	Average Power:	11W @ 3000 FPM; > 13W @3450 FPM
Trigger Output/Remote Sync: Output/Remote Sync:	Tachometer Mode:	5-250,000 RPM from external trigger
Power: Internal rechargeable NiMH batteries with AC power supply/recharger	External Input:	Input pulse - 0.5 μsec min, TTL to 24V max (1/8" phone plug)
5 1 11 <i>11 11</i> 5	Trigger Output/Remote Sync:	3.3V TTL compatible 40 µsec pulse positive/negative
Weight: 1 9 lbs (0.85 kg) including hatteries	Power:	Internal rechargeable NiMH batteries with AC power supply/recharger
1.5 105. (0.05 Kg) mercaning batteries	Weight:	1.9 lbs. (0.85 kg) including batteries



Ordering Information

Please visit <u>www.monarchinstrument.com</u> or contact us directly for complete part number and pricing information.

6 Contact us: Ph: 800-999-3390 Fax: 603-886-3300 www.monarchinstrument.com sales@monarchinstrument.com contact us: Ph: 800-999-3390 Fax: 603-886-3300 www.monarchinstrument.com sales@monarchinstrument.com 7





Features

- Patented Plug in Battery Pack
- Easy one hand operation
- Lightweight
- Flash rates to 12,500 FPM
- Tachometer mode from Self Powered Sensors
- TTL compatible input/output (3.5mm phone plug)
- NIST Certificate included



Palm Strobe x Deluxe Kit

Palm Strobe x offers excellent brightness, exceptional features, rugged construction and extra long battery life. Unique one-touch joystick-type button allows single hand operation for fast fractional RPM tuning. Select mode of operation for internal tuning, external TTL pulse input, tachometer display and $x2 \div 2$ functions. Eight memory positions provide rapid recall of user defined frequencies. The **Palm strobe** x can be ordered in various configurations to fit the demand of your application.

Optional Accessories







Quick Change Battery Pack

Specifications

Protective Rubber Cover

Internal Mode Range:	100 to 12,500 FPM (Flashes per minute)
Light Power:	7.9 watts @ 6000 FPM, 150 mJoules up to 3100 FPM
Flash Lamp Life:	100 million flashes typical
Flash Duration:	10 - 30 μsec typical
Display:	6 digit alphanumeric backlit LCD display
Flash Rate Resolution:	0.1 FPM
Flash Rate Accuracy:	Greater of ±0.01% of reading or ±0.5 FPM
Tachometer Mode:	5 to 250,000 RPM
External Input:	0 to 5 Vdc (12 Vdc max.) TTL compatible, positive edge triggered
Output Pulse:	0 to 5 Vdc typical - 350μsec positive pulse (2.5mm) 1/8" phone plug
Run Time:	2 hours typical @1800 FPM >1 Hour typical @ 6000 FPM
Memory:	8 programmable flash rates and last flash rate at power down
Adjustment:	Four quadrant tuner button with blinking decade select for flash rate up and down, multiply by 2 and divide by 2
Modes:	Internal, External, Tachometer, Preset, x or ÷ by 2, locked on
Battery Power:	Removable 6Vdc rechargeable NiMH battery pack
Recharger:	100-240 Vac, 50/60Hz, includes 4 interchangeable adapters
Weight:	1.2 lbs. (0.55 kg) including battery
Strobe Dimensions:	3.04 x 9.34" (77 x 237mm)

tem	Description	Part No.
Palm Strobe x	Palm Strobe x, battery pack, PSC-2U 115/230 Vac recharger, NIST certificate and manual	6205-050
Palm Strobe x Pak	Palm Strobe x, 2 battery packs, PSC-2U 115/230 Vac recharger, NIST certificate, manual and holster	6205-051
Palm Strobe x Kit	Palm Strobe x, battery pack, PSC-2U 115/230 Vac recharger, NIST certificate, spare lamp, manual and latching carry case	6205-052
Palm Strobe x Deluxe Kit	Palm Strobe x, 2 battery packs, PSC-2U 115/230 Vac recharger, NIST certificate, spare lamp, manual and latching carry case	6205-053
	<u>Accessories</u>	
PS Input Cable	TTL pulse input cable, 6 feet (1.82m) -1/8" stereo plug to BNC male connector	6280-032
PS Output Cable	TTL pulse output cable, 6 feet (1.82m) -1/8" stereo plug to BNC male connector (CA-4044-6)	6280-037
PS Holster	Holster with belt loop and pouch	6280-043
Rubber Cover	Protective rubber cover for Palm Strobe x	6280-044

The *MVS Machine Vision Stroboscopes* are designed for fixed installation in any application requiring continuous stroboscopic visual inspection. The *MVS* is available with xenon or LED light source and both have adjustable pulse width for optimized target illumination. Connect your existing trigger signal or the optional Frequency Controller with LCD. Connect multiple units together using the MVS distribution panel for applications requiring wide illumination area. Use the optional Audio Interface Box and Microphone to create stunning audio driven visual effects.

Features

- Continuous cool operation
- Rugged fan cooled aluminum housing
- Tripod mounting bushing
- Dependable and versatile
- 115 or 230Vac input power

Inspection Applications

- Printing
- Textiles
- Paper Processing
- Packaging
- Bottling
- Special effects





 ϵ

Specifications	Xenon	LED	
Range:	1 - 9000 FPM	30 - 500,000 FPM	
Flash duration:	10-100 μsecs	1-300 µsecs	
Light Source:	Xenon flash tube	12 LED array	
Light output:	20 watts	5670 Lux @ 6000 FPM, 12 inches, 50μsec. pulse width. Max Light output: 27,000 Lux	
Color Temp:	5000°K	6200°K	
Trigger to Flash Delay:	5 μsecs 9 μsecs		
Operating Temp:	32° to 104°F (0° to 40°C) max 80% Humidity		
External Trigger input	TTL (5 Vdc Max) Input		
Input Power	115 or 230 Vac 50/60Hz		
Size/Weight:	5.75"L x 4.36"W x 5.0"H / 1.5 lbs.		



• •	
Range (ppm/Hz):	30-20,000 pulses per minute / 0.5-333 Hz
Display:	6 digit numeric and 5 digit alphanumeric LCD with backlight
Accuracy/Resolution:	0.002% of setting or ±1 least significant digit / 0.01 PPM
Input/Output:	Input: TTL (24Vdc max), 1/8" (3.5mm) phone plug connector Output: TTL (3.3Vdc), 1/8" (3.5mm) phone plug connector Output: Threaded DIN connector for direct connection to MVS Strobe. Power for Frequency Controller with LCD provided by MVS when connected. 8 foot cable with connectors included
Tachometer Mode:	5-250,000 - Use with optional remote sensors
Programmable Memory:	Yes
Internal Phase Shift:	Yes
Power Supply:	PSC-2U Universal power supply, 115/230 50/60Hz, Supplied with USA, U.K., AUS and Euro adapter plugs.
Size/Weight:	5" x 3.5" x 1.5625" / 0.25 lbs.







Audio Interface Box



•

Distribution Panel

Microphone



Frequency Controller with LCD

Model Number	Description	Part No.
MVS 115	115Vac powered MVS Xenon Stroboscope with 8 foot TTL input cable	6250-020
MVS 230	230Vac powered MVS Xenon Stroboscope with 8 foot TTL input cable	6250-021
MVS LED 115	115Vac powered MVS LED Stroboscope with 8 foot TTL input cable	6250-022
MVS LED 230	230Vac powered MVS LED Stroboscope with 8 foot TTL input cable	6250-023
MVS Frequency Controller with LCD	Controller with universal power supply and 8 foot cable	6280-080
MVS Audio Interface Box	Interface box with interface cables	6280-081
MVS Audio Microphone	Audio Microphone with 8 foot cable and mounting hardware	6280-082
MVS Distribution Panel	Connect up to six (6) MVS strobes in parallel. Includes panel and (2) 8 foot cables	6250-084
MVS Connection Cable	8 foot 3.5mm phone plug to 4 pin DIN connector cable (for connecting MVS to distribution panel)	6280-085

8 Contact us: Ph: 800-999-3390 Fax: 603-886-3300 www.monarchinstrument.com sales@monarchinstrument.com contact us: Ph: 800-999-3390 Fax: 603-886-3300 www.monarchinstrument.com sales@monarchinstrument.com 9

Ordering Information



which operates up to 25 feet (8 meters) from a reflective target using a class 2 laser light source. The ergonomic design allows safe, direct line-of-sight viewing of both the target and the display at the same time, while providing a non-slip rubber surface for single hand operation.

Multifunction Tool

The **PLT200** is a 32 function Tachometer/Rate meter, Totalizer/Counter and Timer (stopwatch), which is programmable in both Imperial and Metric rates. Includes two phone plug connectors for our optional Remote Contact Assembly (RCA) or remote sensors. The **PLT200** also has a TTL compatible pulse output to trigger devices like vibration data collectors or stroboscopes. The KIT

The Pocket Laser Tach 200 (PLT200) is a digital, battery-powered portable optical tachometer,

is supplied complete with a Remote Contact Assembly including concave and convex tips and a 10 cm linear speed wheel all in a latching carrying case. Sensors and input/output cable are optional.







Complies with 21 CFR 1040.10 and 1040.11 except for deviations pursuant to Laser Notice No. 50 of June 2007

Features

- Contact or Non-Contact modes
- View display and target simultaneously
- Lightweight
- Operates up to 25 feet from target
- Use remote sensors
- TTL input/output (3.5mm phone plug)

To a	1_		
	. 6	E	
	U		Ì
V		V	

View Display and Target

Ordering Inform	nation	
Item	Description	Part No.
PLT200	Tachometer, NIST Cert., batteries, 12 inches of T-5 tape	6125-010
PLT200 Kit	Tachometer, NIST Cert., batteries, latching carry case, RCA with tips, linear speed wheel, 5 foot roll of T-5 tape	6125-011
	<u>Accessories</u>	
ROS-P	Remote Optical Sensor (LED) with 8' cable, 1/8" (3.5mm) phone plug and 12 inches of T-5 tape	6180-057
T-5 tape	Reflective tape 5' roll, 0.5" wide	6180-070
12" Wheel	Linear contact wheel with 12" circumference for use with RCA (Remote Contact Assembly)	6580-011

Specifications

Display:	5 Digits, 5 Alphanumeric LCD	
Range (Optical):	5 to 200,000 RPM (subject to ambient light intensity)	
Range (Contact):	0.5 to 20,000 RPM (also re	eads RPS and RPH)
<u>Rates</u>	10cm Contact Wheel	12 inch Contact Wheel
Inch/min	1.969 to 78,740	6.000 to 144,000
Feet/min	0.164 to 6,561.7	0.500 to 12,000
Yard/min	0.055 to 2,187.2	0.167 to 4,000
Cm/min	5.000 to 200,000	15.240 to 365,760
Meter/min	0.050 to 2,000.0	0.153 to 3,657.6
Totalizer:	1-999,990 (events or length)	
Timer:	99:59.9 Min, sec, tenths	
Accuracy:	Optical: ±0.01% of reading	g Contact: ±1.0% of reading
Resolution:	0.001 to 10 RPM (range dependent)	
Operating Distance:	2" to 25' (5cm to 7.62m), ±70° from perpendicular	
Memory:	Memory: Max, Min and Last	
Power:	: (2) "AA" 1.5Vdc batteries (30 hours)	
Environmental:	5° to 40° C (40° to 105° F), 80% RH up to 31° C (88° F)	
Dimensions:	6.92 x 2.4 x 1.6in (17.58 x 6.10 x 4.06cm)	
Weight:	7 ounces (210 grams)	

PT-99 Pocket Tachometer



The *Pocket Tach 99 (PT99)* is a digital, battery-powered portable non-contact optical tachometer, which operates up to 36 inches from a reflective target using a bright red LED light source. The ergonomic design allows safe, direct line-of-sight viewing of both the rotating target and the display at the same time, while providing a non-slip rubber surface for single hand operation. The **PT99** is the value-leader of the world-class Pocket Tach Series from Monarch.

Features

- 36 inch operating distance
- One hand operation
- LED light source
- Simple operation

Ordering Information		
Item	Description	Part No.
PT99	Tachometer with 12 inches of T-5 tape, batteries	6109-010

Specifications

Display:	5 Digits, 5 Alphanumeric LCD
Range:	5 to 99,999 RPM
Accuracy:	0.01% or ± 1 Digit
Resolution:	Auto ranging: 0.001 to 1 RPM Fixed: 1 Digit
Operating Range:	2" to 36" (5cm to 91.44cm), ± 45° from perpendicular
Memory:	Max, Min and Last
Power:	(2) "AA" 1.5Vdc batteries (60 hours)
Environmental:	5° to 40° C (40° to 105° F), 80% RH up to 31° C (88° F)
Dimensions:	6.92 x 2.4 x 1.6in (17.58 x 6.10 x 4.06cm)
Weight:	7 ounces (210 grams)

The *ACT Series Panel Tachometers* consists of two models - one tachometer and one tachometer/rate meter/totalizer. Both feature inputs for two and three wire sensors providing signals of 0-5V TTL or 0-1.1 Vac to 0-50 Vac. Both models operate with all Monarch sensors (see Pages 15-18) and display in fixed or floating decimal point format. The *ACT-3X* dual channel input provides the best feature set of any panel or bench top instrument available today.

Features

ACT-1B

- 5-99,999 RPM
- Economically priced

PM-Remote Software

 Output options: 4-20mA, 0-5Vdc or TTL pulse

ACT-3X

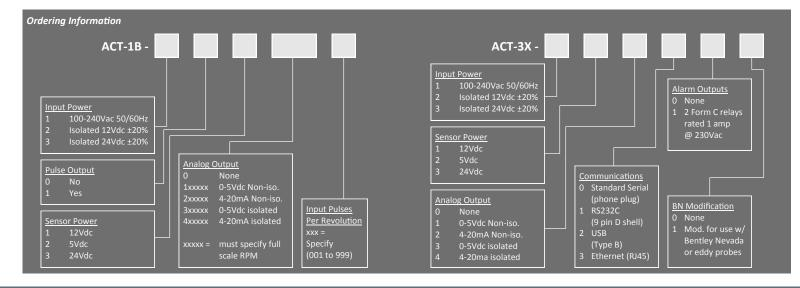
- 5-999,990 RPM
- NIST Traceable Calibration Certificate
- Standard TTL pulse repeater output
- Optional 4-20mA, 0-5Vdc, and 2 alarm outputs
- Single event capture from start and stop pulses, in units such as mph, cm/sec, etc. Using two sensors for linear rate of travel on second input channel



ch (E

Both the ACT-1B and the ACT-3X can be used with the Windows based PM Remote Software to further enhance their capabilities. Use your PC to customize the configuration of the ACT-1B and ACT-3X or view real-time data over the communications interface. PM Remote Software is included with the optional USB Programming Cable for the ACT-1B and the ACT-3X (with standard serial option) and is included with the ACT-3X when ordered with RS232C serial, USB or Ethernet communication options. (See page 14 for full details.)

Specifications	ACT-1B	ACT-3X	
Speed Range:	5-99,999 RPM	5-999,990 RPM (Speeds below 5 RPM Possible with multiple pulses per revolution)	
Accuracy:	±1 RPM or 0.005% of reading	$\pm 0.001\%$ of reading or ± 1 of displayed value (standard gate)	
		±0.006% of reading or ±1 of displayed value (fast gate)	
Resolution:	1 RPM	Up to 0.001 RPM, 10 RPM (100,000 to 999,990 RPM)	
Totalizer/Counter:	N/A	Display Range: 0.001 to 99,999	
Alarm Capability:	N/A	Two alarm set points: set as High or Low, latching or non-latching	
		Hysteresis and low limit lockout are programmable	
Alarm Output:	N/A	Two Form C relay contacts rated 1Amp at 230 Vac, can be set as failsafe	
Communications:	Optional (3.5mm phone plug)	Standard (3.5mm phone plug), Optional: RS232C, USB type B or Ethernet	
Scale Factor:	N/A	0.0001-9999.9	
Totalize/Count:	N/A 1-99,999		
Input Configuration:	Universal inputs for all Monarch Sensor or TTL input or 1.5 to 50Vac input		
Analog Output:	Voltage: 0-5Vdc, 5mA max load or Current: 4-20mA, 500Ω max. 1-5Vdc with 250Ω resistor		
Pulse Repeater:	0-5V TTL compatible. One pulse out for each pulse in.		
Display:	5 digits, 0.56" (14mm) high red LED		
Display Update:	2x per second above 120 RPM		
Dimensions:	1/8 DIN by 4.5" (114mm) deep		
Input Power:	Standard: 100-240Vac, 50/60Hz Optional: 12 or 24Vdc ±20%, Isolated, 5 watts		
Sensor Power:	5 Vdc or 12 Vdc or optional 24Vdc to sensor		



10 Contact us: Ph: 800-999-3390 Fax: 603-886-3300 www.monarchinstrument.com sales@monarchinstrument.com Contact us: Ph: 800-999-3390 Fax: 603-886-3300 www.monarchinstrument.com sales@monarchinstrument.com 11

Frequency to Analog Converter/Tachometer



The *F2A1X Frequency to Analog Converter* module converts a frequency input signal into a proportional analog voltage (0-5Vdc) or current (4-20mA) output. The output signal is electrically isolated from input signal and input power source effectively eliminating troublesome ground loops. The input signal can be supplied from a Monarch sensor (measuring RPM for example) or any source of digital signal not exceeding 12 volts. The *F2A1X* is factory preprogrammed with the full scale output and input scale factor of your choice. These settings are also user configurable with the optional USB programming cable and PM Remote Software. PM Remote Software also displays data in real-time. The *F2A1X* requires 12-24Vdc input power.

View real-time data on PC*

User configurable*

• 4-20mA or 0-5Vdc scalable output

• 5 Vdc or 10 Vdc sensor supply (jumper selectable).

*Requires optional USB programming cable and PM Remote Software (see page 12)

Features

Economically priced

Rugged, compact and lightweight

• Electrically Isolated input/output

5 to 600,000 RPM range (0.1 to 10kHz)
 Compatible with most speed sensors (TTL)

• 12 to 24 Vdc input power

Specifications

Input Range:	0.1 to 10,000 Hz (5 to 600,000 RPM)
Accuracy:	0.005%
Resolution:	76 μvolts or 30.5 Nano amps
Power Supply:	12 to 24Vdc ±5% @ 150mA max
Inputs:	TTL input or ±3Vac to ±12Vac, scaling is programmable using PM Remote Software and USB programming cable
Sensor Excitation:	5 Vdc or 10 Vdc @ 75mA (user selectable jumper setting)
Current Output Option:	4-20mA out, 16 bit resolution. Zero and full scale setting as specified when ordered or programmable using PM remote software and USB programming cable
Voltage Output Option:	0-5Vdc out, 5mA 16 bit resolution. Zero and full scale setting as specified when ordered or programmable using PM Remote Software and USB programming cable
Dimensions:	L x H x W = 80 x 40 x 28mm (3.2 x 1.6 x 1.2") excluding mounting wings
Environmental:	Indoor use only, installation category II per IEC 664
	Temperature: -10° to 50°C operating per IEC 61010-1
	Humidity: 80% max for temps up to 31°C, decreasing linearly to 50% RH at 40°C
Electrical Safety:	Meets EN61010-1:2001, EC low voltage directive 2006/95/EC

The *F2A3X Frequency to Analog converter* is a DIN rail module that converts a frequency input signal into a proportional analog voltage (0-5Vdc) or current (4-20mAdc) output. The output signal is electrically isolated from input signal and input power source effectively eliminating troublesome ground loops. The input signal can be supplied from a Monarch sensor (measuring RPM for example) or any source of digital signal not exceeding 12 volts. The *F2A3X* is completely user programmable using the included PM Remote Software (see full features on page 12).

Features

Standard DIN rail mounting

Ethernet communications available

• 5 to 999,990 RPM range (0.083 to 250kHz)

Compatible with most speed sensors (TTL)

• 12 to 24 Vdc input power

• Alarm set point with optional relay output

Pulse repeater output

User configurable

View real-time data on PC

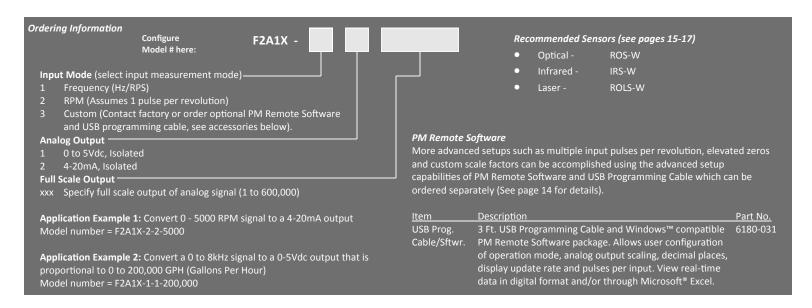
4-20mA or 0-5Vdc scalable output

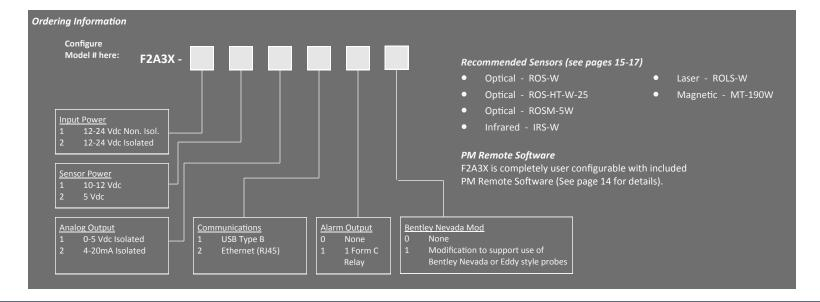
• 10 Vdc or 5Vdc sensor excitation



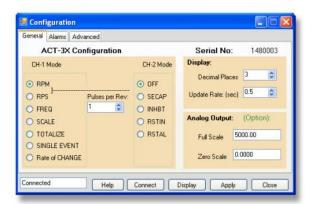
 ϵ

Specifications	
Input Range:	5-999,990 RPM speeds below 5 RPM possible with multiple pulses per revolution (0.083 Hz to 250 KHz)
Input Configuration and	1 to 9,999 pulses per revolution or use a scale factor of 0.0001 to 99,999—PC software programmable, TT
Voltage Range:	input and 1.1V to 25Vdc signals-Internal Jumper for : ± 1 to ± 25 Vac
Analog Output:	Voltage: $0-5$ Vdc, 5 mA max load, Isolated or $4-20$ mA Isolated, 500Ω max load, Internal 12V compliance voltage. 16 bit resolution. Full scale and offset RPM ranges PC programmable
Accuracy/Resolution:	0.005% of full scale output / 76 μvolts or 30.5 Nano amps
Output Update:	Software selectable up to 244 times/sec-dependent on input frequency
Memory:	Maximum and minimum recall via PC software
Dimensions:	1/8 DIN by 3.94" (100mm) deep
Input Power:	Standard 12-24Vdc 4.5W max or optional 12Vdc to 24Vdc isolated 4.5W max
Sensor Excitation:	10Vdc @ 60mA standard or optional 5Vdc @ 60mA
Pulse Repeater Output:	0-5V TTL compatible, one pulse out for each pulse in. Polarity is software selectable
Communications:	Standard: serial-requires USB interface cable, Optional: Ethernet RJ45 or USB type B
Alarm Capability:	Optional alarm with relay output - Set points: High or low alarm limit, latching or non-latching. PC Programmable
Alarm Outputs:	1 Form C relay contact, rated 1A at 115Vac or 230Vac
Alarm Reset:	Automatic or manual reset. Front panel push button or remote reset via PM Remote Software
Environmental:	Indoor use only, installation category II per IEC 664 Temperature: -10° to 50°C operating per IEC 61010-1 Humidity: 80% max for temps up to 31°C, decreasing linearly to 50% RH at 40°C
Electrical Safety:	Meets EN61010-1:2001, EC low voltage directive 2006/95/EC





12 Contact us: Ph: 800-999-3390 Fax: 603-886-3300 www.monarchinstrument.com sales@monarchinstrument.com Sales@monarchinstrument.com 13



PM Remote Software is a Windows™ based software application that allows users to quickly and easily customize the configuration of the ACT-1B, ACT-3X, F2A1X and F2A3X. Set the mode of operation to RPM, RPS or Frequency and select the input scale (pulses per revolution). Real-time data can be displayed directly on the PC along with Min and Max values. Decimal places and display update rate are user configurable.

Features

- Allows quick set up of ACT-1B, ACT-3X, F2A1X and F2A3X
- Display live data remotely on PC
- Unit configurations can be saved for reloading in the future.







Communications Set-up

Alarm Set-up

Advanced Set-up

Programmable Features	ACT-1B	ACT-3X	F2A1X	F2A3X
Mode of operation (RPM, RPS, Hz, etc.):	Х	X	Х	Х
Channel 2 mode:		X		
Input pulses per revolution:	X	Χ	X	Χ
Output scale:	X	X	X	Χ
Pulse output (pos. or neg.):	X	Χ		
Decimal places:	X	Χ	Χ	X
Alarms (set points, type and logic):		X		X
Input signal trigger (pos. or neg.):	X	Χ	Χ	X
Real-time PC display:	X	X	X	X

Communications*	ACT-1B	ACT-3X	F2A1X	F2A3X
Serial Programming port**	Standard	Standard	Standard	
USB Type B		Optional		Standard
Ethernet		Optional		Optional
RS232		Optional		

^{*}Only one communications option may be selected per unit.

^{**} USB Programming Cable must be purchased separately.





Real-Time PC display

USB Programming Cable w/PM Remote Software

PM Remote Software is a freeware program that is included when you purchase a F2A3X frequency converter or ACT-3X panel tachometer (with USB, Ethernet or RS232 communications port option). It is also included with the optional USB Programming Cable which is compatible with the ACT-1B, ACT-3X (with standard comms option) and the F2A1X. Compatible with Windows (32 and 64bit) operating systems.

Item	Description	Part No.
USB Programming Cable	3 Ft. USB Programming Cable and Windows™ compatible PM Remote Software	6180-031

ROS (Remote Optical Sensor): Threaded stainless steel remote optical sensors have a visible red LED light source and green LED 'On Target' indicator. Performs over a wide speed range and operating envelope.

Common usage: Wide range of general purpose applications in relatively clean environments.



Specifications

Specifications	
Operating	3 feet (1 m) and 45°
Distance:	from reflective tape
Speed Range:	1-250,000 RPM
Operating	-14° to 158°F
Temperature:	(-10 to 70°C)
Power Input:	3.3 to 15Vdc @ 45mA
Output Signal:	TTL same as source
Standard Cable:	8 feet (2.4m)
Dimensions:	2.9" (L) x 0.625" diameter
	(73 x 16mm)

Ordering Information			
Item	Description	Part No.	
ROS-W	Sensor with 8 ft. cable with tinned leads, mounting bracket and 12" of T-5 tape	6180-056	
ROS-P	Sensor with 8 ft. cable, 1/8" phone plug, mounting bracket and 12" of T-5 tape	6180-057	
ROS-P-25	Sensor with 25 ft. cable, 1/8" phone plug, mounting bracket and 12" of T-5 tape	6180-057-25	

ROS-HT Remote Optical Sensor - High Temp

ROS-HT (Remote Optical Sensor, High Temp): Threaded stainless steel remote optical sensor with visible incandescent white light source. Ideal for automotive and truck cooling system testing up

Common usage: Automotive and heavy truck cooling fan speeds.



Specifications

Operating	2 feet (61cm) and
Distance:	45° offset from target
Speed Range:	1-50,000 RPM
Operating	-13° to 257° F
Temperature:	(-25° to 125°C)
Power Input:	6-24Vdc, 40mA
Output Signal:	TTL same as source
Standard Cable:	25 feet (7.6m)
Dimensions:	2.9" (L) x 0.625" diameter (73 x 16mm)

Ordering Information				
<u>Item</u>	Description	Part No.		
ROS-HT-W-2	Sensor with 25 ft. cable with tinned leads , mounting bracket and 12" of T-5 tape	6180-058-25		

ROLS Remote Optical Laser Sensor

ROLS (Remote Optical Laser Sensor): Threaded stainless steel remote optical laser sensors have a visible red laser light source and green LED 'On Target' indicator. Performs over a wide speed range and operating envelope.

Common usage: Wide range of applications where distance to target is large.



Specifications			
Operating	Up to 25 feet (7.62m) and		
Distance:	70° offset from target		
Speed Range:	1-250,000 RPM		
Operating	14° to 158°F		
Temperature:	(-10° to 70°C)		
Power Input:	3.3 to 15Vdc, 35mA		
Output Signal:	TTL same as source		
Standard Cable:	8 feet (2.4m)		
Dimensions:	3.12" (L) x 0.71"		
	(M16 x 18 x 79.4mm)		





,		
Item	Description	Part No.
ROLS-W	Sensor with 8 ft. cable with tinned leads, mounting bracket and 12" of T-5 tape	6180-030
ROLS24-W	Same as above with 24Vdc input power	6180-035
ROLS-P	Sensor with 8 ft. cable , 1/8" phone plug, mounting bracket and 12" of T-5 tape	6180-029

14 Contact us: Ph: 800-999-3390 Fax: 603-886-3300 www.monarchinstrument.com sales@monarchinstrument.com Contact us: Ph: 800-999-3390 Fax: 603-886-3300 www.monarchinstrument.com sales@monarchinstrument.com 15

IRS **Infrared Sensor**



IRS (Infrared Sensor): Ideal sensor for working up to 0.5" (12mm) from high speed equipment or other applications providing only contrasting light and dark surfaces or beam interruption by solid objects as small as 0.30" (1mm).

Common usage: Dentist and other high speed drills, slots or gear teeth. Does not require reflective tape. Use black/white contrasting colors.

Specifications

GE-200HP: Ideal sensor for detecting gasoline engine RPM. Up to 12 inch (304mm) working distance from ignition coil or magneto.

Common usage: 2-cycle and 4-cycle gasoline/petrol engines.



C
D
S

Part No.

6180-020

6180-021

perating	0.5
Distance:	(12mm)
peed Range:	1-999,990 RPM
Operating	-40° to 185°F
emperature:	(-40° to 85°C)
ower Input:	3.3 to 15Vdc, 40mA
Output Signal:	TTL same as source
tandard Cable:	8 feet (2.4m)
Dimensions:	2.9" (L) x 0.625" diameter
	(73 x 16mm)

Specifications

Operating	Up to 12 inches
Distance:	(304mm)
Speed Range:	200-30,000 RPM
Operating	0° to 175°F
Temperature:	(-18° to 80°C)
Power Input:	3.3 to 24Vdc, 4mA
Output Signal:	TTL same as source
Standard Cable:	15 feet (4.5m)
Dimensions:	2.16" (L) x 0.82" diameter (55 x 21mm)

Ordering Information Part No. 6180-014 Electromagnetic inductive spark plug sensor with 15 feet of cable Amplifier module required for proper operation 4180-405 Amplifier for GE200 HP Sensor. 3 ft. cable with 1/8" phone plug Amplifier for GE200 HP Sensor. 3 ft. cable with tinned leads 4180-406

P5-11 **Proximity Sensor**





M-190 (Magnetic Sensor): Most popular sensor for use with 60 tooth 20 pitch gears. Sensor mounts within 0.005 inches (0.127mm) of a minimum 0.1 inch (2.5mm) target. Requires no power from the display module and self-generates an AC signal.

Common usage: Ferrous metals, primarily gear teeth.

P5-11: A two wire probe style inductive sensor for use up to 0.2 inches (5mm) from 0.5 inch (12mm) metallic target such as bolt head or shaft locking key.

Common usage: Permanent installation in harsh industrial environments.



Ordering Information

16 Contact us:

Ordering Information

IRS-W

Item	Description	Part No.
M-190-W	Sensor with 8 ft. cable with tinned leads	6180-012

Sensor with 8 ft. cable with 1/8" phone plug connector and mounting bracket

Sensor with 8 ft. cable with tinned lead and mounting bracket

Specifications

Specifications

Operating

Operating

Speed Range:

Temperature:

Power Input: Output Signal:

Dimensions:

Standard Cable:

Distance:

Operating	0.005" (0.127mm) gap w/
Distance:	0.1" target (2.5mm) min.
Speed Range:	1-99,999 RPM
Operating	-100° to 225°F
Temperature:	(-73° to 107°C)
Power Input:	None (self generating)
Output Signal:	190V Peak to Peak
Standard Cable:	8 feet (2.4m)
Dimensions:	2.0" (L) x 0.625"
	(50 v 16mm)

Specifications

Operating	0.2" (5mm) from
Distance:	0.5" (12mm) metal target
Speed Range:	1-60,000 RPM
Operating	-4° to 140°F
Temperature:	(-20° to 60°C)
Power Input:	5.0 to 24Vdc, 3mA
Output Signal:	Namur (DIN 19 234)
Standard Cable:	6 feet (1.8m)
Dimensions:	1.3" (L) x 0.43" diameter (32 x 11mm)

Ordering Information Part No. Proximity sensor with 6 ft. cable 6180-013

PS-12 Proximity Sensor

MT-190 Magnetic Sensor/Amplifier



MT-190 (Magnetic Sensor with Amplifier): Extends operating gap to 0.25 inches (6.35mm) from the target. Frequently used on gears as the M-190, but can also sense bolt heads or shaft keys and provides a TTL output signal that is equal to the source voltage.

Common usage: Ferrous metals including bolt heads or shaft keys for on-line systems.

PS-12: A three wire threaded IP67 metal sensor outputs an open collector PNP pulse. Operates at a 0.15 inch (4mm) gap with a .45 inch (12mm) target. Includes red LED on target indicator.

Common usage: Permanent installation in harsh industrial environment. Online vibration data collectors.



Specifications

Operating Distance:	0.15" (4mm) from 0.5" (12mm) metal target
Speed Range:	1-24,000 RPM
Operating	-13° to 167°F
Temperature:	(-25° to 75°C)
Power Input:	6 to 36Vdc, 15mA
Output Signal:	PNP Open Collector
Standard Cable:	6 feet (1.8m)
Dimensions:	2.0" (L) x 0.48" diameter (50 x 12mm)

Ordering I	nformation	
<u>Item</u>	Description	Part No.
PS-12	Proximity sensor with 6 ft. cable	6180-032

Ordering Information			
Item	Description	Part No.	
MT-190W	Sensor with 8 ft. cable with tinned leads/Amplifier with tinned leads	6180-037	
MT-190P	Sensor with 8 ft. cable with tinned leads/Amplifier with phone plug connector	6180-036	

Ph: 800-999-3390 Fax: 603-886-3300 www.monarchinstrument.com

sales@monarchinstrument.com

(50 x 16mm)

0.25" (6.35mm) gap with

0.1" target (2.5mm) min.

1-99,999 RPM

-100° to 225°F

(-73° to 107°C)

8 feet (2.4mm)

3.3 to 12Vdc, 15mA

TTL same as source

2.0" (L) x 0.625 diameter

Ph: 800-999-3390

Fax: 603-886-3300

www.monarchinstrument.com



The unique Self-Powered Sensor (SPSR) provides a TTL compatible pulse output from any of four input sensors: ROLS-P, ROS-P, IRS-P or MT-190P (See pages 15-16 for details). The TTL compatible pulse output is switch selectable as either positive going 0-5V pulses or negative going 5-0V pulses provided on a BNC connector. Internal rechargeable batteries provide 40 hours of operation between charges. For continuous operation, all SPSR configurations can be powered by 115Vac, 230Vac or 9-15Vdc. Selfpowered sensors are a critical element for providing one TTL pulse per revolution for vibration analyzers, spectrum analyzers, stroboscopes, data acquisition equipment, tachometers, balancers, waveform analyzers and magnetic tape recorders.

Specifications

Range (RPM):	Same as sensor
Output Signal:	TTL 0-5V or 5-0V (user selectable polarity)
Pulse Width:	Determined by size of target and rotational speed
Output Connector:	BNC connector
Power:	Rechargeable NiMH batteries, 40 hours or continuous with 115/230
	Vac supply/recharger or optional 9-15Vdc (cigarette lighter adapter)

Ordering Information			
Item	Description	Part No.	
SPSR-115/230	SPSR interface module, PSC-2U, ROS-P and 12 inches of T-5 tape	6150-020	
SPSR-IM	SPSR interface module, PSC-2U	6150-021	

CSLS Compact Smart Laser Sensor



The Compact Smart Laser Sensor (CSLS) is a self-contained optical sensor intended to be used to make non-contact speed measurements from rotating targets at distances up to 65 feet (19.8 m). The sensor has both digital pulse and analog outputs to provide non-contact reference points to balancing

equipment or signals to a vibration analyzer. The sensor will track surface irregularities on rotating shafts and provide pulse outputs from reflective tape, contrasting colors and keyways. The sensor is IP64 rated and is suitable for use in dusty damp environments.

^	⚠ CAUTION	
*	LASER 3R	***
Complies with 2	1 CFR 1040.10 and 104	0.11 except for

Specifications

Optical:	Class 3R (per IEC 60825-1) visible laser 650nm @ 3mW peak power
Operating Range:	Up to 65 feet (19.8m) from T-5 reflective tape
Speed Range:	1-500,000 RPM
Output Signal:	TTL 0-3.0V typical (positive going pulse)
Operating Temp:	32° to 104°F (0° to 40°C)
Dimensions:	5.41(L) x 2.35(W) x 2.14(H) (13.74 x 6.43 x 5.43mm)
Power:	5Vdc ±5% @ 30mA max

Ordering Infor	mation	
<u>Item</u> CSLS	Description Compact Smart Laser Sensor, 6 foot power/output cable and 12 inches of T-5 tape	Part No. 6180-038

SLS Smart Laser Sensor



The Smart Laser Sensor (SLS) is an internal battery-powered optical speed sensor utilizing a visible Class 3R Laser for a TTL pulse output. Operating range up to 65 feet (19.8 m) with reflective tape and up to 3 feet (1 m) from contrasting color targets, keyways, bolt heads or blades.

Features

- "Smart" auto gain provides best performance in picking up target reflections
- TTL pulse output signal inverter switch
- Manual sensitivity knob provides dynamic fine tuning of sensor response

A CAUTION LASER	**
1 CFR 1040.10 and 104 nt to Laser Notice No.	

Specifications

Optical:	Class 3R (per IEC 60825-1) visible laser 650nm @ 3mW peak power
Operating Range:	Up to 65 feet (19.8m) from T-5 reflective tape
Speed Range:	1-500,000 RPM
Output Signal:	TTL 0-5 or 5-0V (user selectable polarity), RS232
Operating Temp:	32° to 104°F (0° to 40°C)
Dimensions:	5.41(L) x 2.35(W) x 2.14(H) (13.74 x 6.43 x 5.43mm)
Mounting:	1/4-20 UNC bushing for tripod

Item	Description	Part No.
SLS 115/230	Smart Laser Sensor with 115/230 VAC universal power supply/ recharger BNC cable, 12 inches of T-5 tape and NIST certificate	6180-022

The DataChart™ 1250 is a feature rich data acquisition system offering 2 universally configurable inputs for measuring DC voltage, DC current, thermocouples and RTD's as well as frequency and pulse inputs. 4 internal alarm set points, 2 alarm relay outputs and 1 digital control input are all standard. A maximum sample storage rate of 100 samples per second can be set for both channels allowing for capture of short duration process signal anomalies. CompactFlash™ cards up to 2 Gigabytes in size can be used allowing many data points to be stored over long periods of time.

The DC1250 can be used in conjunction with many of Monarch's speed measurement sensors. Power for sensors is provided from the DC1250 rear terminals. Measure, display and record RPM ranges from 5 - 600,000. Choose the sensor best suited for your application or take your existing signal directly into the DC1250.

Specifications (abbreviated)

opecijieations (al	,,,,,,,,,,,,,,,,,,,,,,,,,,,,,,,,,,,,,,,	
Input Power:		
Standard:	9 Vdc ±0.5Vdc @ 5VA (depends on external loads) provided by external AC wall transformer, non-isolated. 100-240Vac 50/60Hz	
Option:	Isolated 12-24 Vdc input power available (not compatible with internal battery pack option below)	
Option:	Internal battery pack provides uninterrupted operation and controlled shutdown during blackout. 6Vdc, 2400mAH NimH	
No. of Channels:	2 universal, user selectable	
Isolation:	300V AC/DC channel input to chassis ground	
Input Types:		Tem
DC Voltage:		Ther
Ranges:	0-250mV; 0-1.25V; 0-2.5V; 0-5V; 0-12.5V; 0-25V	J
Accuracy:	0.1% of reading	K1
Resolution:	0.025% of full scale	K2
DC Current:		Т
Ranges:	0-20mA; 4-20mA; 0-50mA; 10-50mA	Ε
Accuracy:	0.1% of reading excluding 250 ohm external shunt (required)	
Resolution:	0.025% of full scale	
Frequency Input:		RTD
Range:	0-10,000 Hz / 0 - 600,000 RPM	100
Accuracy:	Freq: ±1 Hz; RPM: ±1 RPM below 9,999: ±10 RPM above 9,999RPM	100
Input:	Low <1.0Vdc; High >3.0 <12.0Vdc	
Pulse Width:	10 microsecond minimum	
Innut Impodonce	> 100K ohms	

Input Impedance: >100K ohms Up to 100 samples/second per channel Measure Rate: Math Functions: Y = mx + b, average, hi peak, low peak, and totalization Media CompactFlash™ up to 2GB size max. LCD graphics, 160 x 80 pixels, black FSTN with white LED backlight. User controlled Display: backlight level and contrast adjust User Interface: 5 button keypad (dual function buttons) Auto leap year and daylight savings adjustment. Internal battery back-up Clock: Two alarm outputs: 30V 0.25A Form A relays Relay Outputs: 2 outputs 5Vdc @ 50mA to power external sensors Voltage Output: Control Input: One input, 5 to 12Vdc activation @ 10mA typical Audible: Internal beeper (multiple tones). Front panel: 96mm x 96mm (1/4 DIN) x 152mm Dimensions:

250 ohm precision resistor for current inputs. 0.1%, 0.5 watt

NIST traceable calibration with data

1 Gigabyte CompactFlash™ card 2 Gigabyte CompactFlash™ card

2. Choose backup AC Adapter 100-240Vac wall adapter with interchangeable plug set Part No. Windows XP, Vista, 7 compatible Software for graphic analysis, printing, transfer and exporting CompactFlash™ card reader , USB 2.0 compatible







MT-190W nperature Inputs Range °C Range °F -148 to 1400°F ±3° -100 to 760°C ±2° -100 to 1000°C ±2° -148 to 1832 °F ±3° 0 to 1370°C ±2° 32 to 2498 °F ±3°

-240 to 400°C ±2° -400 to 750°F ±3°

-80 to 400°C ±2° -112 to 750°F ±3° Accuracy: 0.3% of full scale (typical)

rmocouple:

Ambient temperature sensor accuracy: ±1.5°C D (2 or 3 wire): Range °C Range °F 0 ohm Pt 385 -100 to 750°C -148 to 1380°F -100 to 750°C -148 to 1380°F) ohm Pt 392 Accuracy: 0.3% of full scale (typical) Resolution 0.1°C Internal current source: 1mA

Ordering Information DC1250 Configure Model # here directly to PC. Fro access. <u>10/100</u> BaseT Rea network access

NIST-1250

THP-W

Contact us:

(3.78 x 3.78 x 6 inches)

5380-151

6380-CAL-2

5380-505

The Portable USB Temperature and Humidity Probe combines high accuracy temperature and humidity sensors into a rugged stainless steel probe with built in USB interface. The probe can be used with Windows based PC's or Android devices that support On-The-Go communications. To use with an Android device simply download the free App from Google Play, plug the probe into your device with the supplied interface cables and start the application. The probe receives its power from the host USB device. Real time data is displayed and can be stored for review on the PC using a spread sheet or review data graphically using our free *Track-It™* data logger software. Available in 12" or 18" (300mm or 450mm) lengths. The probe comes standard with a free flow Delrin cap. Optional sintered stainless steel filter caps are available for measuring dry bulk material or for use in dusty/dirty environments.

Features

- Rugged stainless steel construction
- 6.5' (2 meter) USB cable included
- Android On-The-Go cable included
- High accuracy and repeatability
- Dew point calculation

Typical Uses

- HVAC spot checking
- Dry bulk material measurement
- Environmental chambers
- Laboratories
- Storage facilities



App and Software

The Portable Temperature Humidity Probe includes a suite of free software products that enhance your ability to measure, record, analyze, trend and print historic data. Begin by installing and using either the TH-

Probe Android App or the TH Probe PC Software. View and record real time digital temperature, humidity and dew point data and then use our free *Track-It™* data logger software to view historic data in graphic format.



Scan code or Download free Android App here: https://play.google.com/store/apps/details? id=com.trackit.thProbe&hl=en





Android App

THProbe PC Software



Download the free PC software here: www.monarchinstrument.com/Software/ THProbe Software.zip

Download Track-It Software here: http://monarchinstrument.com/Software/ Track-It Software.zip



Track-It™ Software

Specifications

Temperature

Parameter	Conditions		Units
Range:		-40 to 85*	°C
		-40 to 185*	°F
Accuracy:	0 to 100	±0.2	°C
		±0.4	°F
Outnut:	Serial USB		

^{*}Range applies to sensor end of probe only

Relative Humidity

Parameter	Conditions		Units
Range:		0-100	%RH
Accuracy (@25°C):	10 to 90	±1.2	%RH
Repeatability:		±0.1	%RH
Response:	Tau at 63%*	10	Sec

^{*}With standard slotted cap

Optional Stainless Steel Filter Caps



Ordering Inform	ation
Part No.	Description
6184-010	12" Temperature/Humidity probe with 2 meter USB
	interface cable and Android On-The-Go cable
6184-010-CAL	12" Probe above with N.I.S.T. Calibration Certificate
6184-011	18" Temperature/Humidity probe with grip, 2 meter USB
	interface cable and Android On-The-Go cable
6184-011-CAL	18" Probe above with N.I.S.T. Calibration Certificate
6184-901	Sintered filter cap (30-45 micron)
6184-902	Sintered filter cap (60-90 micron)
6184-910	Protective carry case for USB Temp/Humidity probe

The *Examiner 1000* overall vibration meter and electronic stethoscope is the ideal tool for cost effective predictive maintenance. This meter is simple to operate with only one button and volume adjustment. Troubleshoot bearings and lubrication with the digital LCD and stethoscope features to enhance machinery reliability. Compare your vibration results by using the ISO 10816 Severity Chart right on the meter. **NIST traceable calibration is available.**

Features

- Electronic stethoscope troubleshoot while listening to the bearing
- Measure vibration in:

Acceleration - perfect for high speed applications
Velocity - in English or Metric per ISO 10816
Acceleration Envelope - high pass filter method

Facilities that establish a predictive maintenance program are able to:

- Improve machinery reliability and reduce unplanned failures
- Reduce maintenance costs
- Optimize machinery performance to increase productivity
- Lower energy consumption-less vibration usually means less friction
- Extend bearing service life

Why Measure Vibration?

Vibration is considered the best operating parameter to judge dynamic conditions such as balance (overall vibration), bearing defects (enveloping) and stress applied to components. Many machinery problems show themselves as excessive vibration. Rotor imbalance, misalignment, mechanical looseness, structural resonance, soft foundation, and gear mesh defects are some of the defects that can be measured by vibration. Measuring the "overall" vibration of a machine, a rotor in relation to a machine or the structure of a machine, and comparing the measurement to its normal value (norm) indicates the current health of the machine

Specifications

Amplitude Ranges:		
	Acceleration:	0.01 to 19.99g (RMS)
	Velocity:	0.01 to 19.99 in/sec (RMS)
		0.1 to 199.9 mm/sec (RMS)
	Envelope:	0.01 to 19.99 ge (PEAK)
Frequency Ranges:		Overall: 10 Hz to 10 kHz Envelope: 0.5 kHz to 10 kHz
Display Indications:		LCD 3.5 digit with Measurement, Hold and Low Battery
Vibration Sensor:		Piezoelectric Accelerometer 100 mV/g
Output:		Audio: (3.5 mm) mini plug Sensor Power: 12 Vdc
Power:		(2) "AA" cell batteries
Operating Time:		20 hours continuous without phones
Environmental:		-14 to 122°F (-10 to 50°C)
Dimensions:		6.3 x 3.3 x 1.25" (1.52 x 83 x 32 mm)
Weight:		2.85 lbs. (1.30 kg)

Vibration Severity Per ISO 10816-1

	Machir	ne	Class I	Class II	Class III	Class IV
	In/s	mm/s	Machines	Machines	foundation	Large soft foundation
	0.01	0.28				
	0.02	0.45				
	0.03	0.71		Good		
	0.04	1.12				
sm	0.07	1.80				
ity V	0.11	2.80		Satisfactory		
eloci	0.18	4.50				
on V	0.28	7.10		Unsatisfacto	у	
brat	0.44	11.2				
>	0.71	18.0				
	1.10	28.0		Unacceptabl	е	
	1.77	45.0				
	Vibration Velocity Vrms	0.01 0.02 0.03 0.04 0.07 0.11 0.18 0.28 0.44 0.71 1.10	0.01 0.28 0.02 0.45 0.03 0.71 0.04 1.12 0.07 1.80 0.11 2.80 0.18 4.50 0.28 7.10 0.44 11.2 0.71 18.0 1.10 28.0	Small Machines Small Machines	Small Medium Machines Machines Machines	Small Medium Large rigid foundation

Ordering Information		
Item	Description	Part No.
Examiner 1000	Overall vibration meter and electronic stethoscope. Includes: Vibration meter, batteries, accelerometer and integrated cable, magnetic base, stinger probe, stereo headphones, field carrying case, owners manual and machinery data worksheet.	6400-011

Contact us: Ph: 800-999-3390 Fax: 603-886-3300 www.monarchinstrument.com sales@monarchinstrument.com 20 Contact us: Ph: 800-999-3390 Fax: 603-886-3300 www.monarchinstrument.com sales@monarchinstrument.com 21

"Innovation in Instrumentation"

Monarch International, Inc. was founded in 1977 as a sales and service organization for a diverse range of instrumentation. In 1982, the Monarch Instrument Division was established to manufacture and market the first microprocessor based portable tachometers.



Monarch International's 30,000 square-foot facility in Amherst, New Hampshire, USA

With the addition of new models of tachometers and the introduction of the Nova-Strobe Series of portable stroboscopes in 1990, Monarch rapidly became the worlds' largest supplier of rotational speed measuring instrumentation and stroboscopic inspection equipment.

In 1992, Monarch introduced the DataChart[™] Paperless Recorder. Today, we offer a wide range of technical capabilities and competitive pricing throughout the DataChart[™] product line to include color touch-screens and multi-channel recorders.

The Track-It™ Data Logger line was introduced in 2010. New and innovative models are being added continuously.

"Innovation in Instrumentation" is the Monarch design philosophy and in recent years we have introduced state-of-the-art products:

- Nova-Pro™ Stroboscope/Tachometer
- PLS Pocket LED Stroboscope
- Track-It™ Indicating Pressure/Temp Logger
- Track-It™ RFID data loggers
- DataChart™ 6000 Paperless Recorder

Monarch Instrument remains committed to innovations and quality in sales, customer service and manufacturing.

Our full service sales force and world-wide distribution network stands ready to answer purchase and product application questions. Please feel free to contact us via our toll free number, website, e-mail or fax. We offer a comprehensive line of precision products and calibration services, all with the convenience of the Internet. Monarch Instrument is a ISO9001:2008 certified facility.

Please visit our website to locate a distributor in your area. www.monarchinstrument.com or scan code



Visit our website to see our complete range of products:



Track-It™ Pressure Loggers



Portable Tachometers



Panel Tachometers



Frequency Converters



Track-It™ Data Loggers



DataChart™ Paperless Recorders



Speed Sensors



Portable Strobes

Proudly distributed by:

Monarch Instrument pursues a policy of continuous product development and improvement. The specifications in this document may therefore be subject to change at any time without notice. © Monarch Instrument 2016. Monarch Instrument, 15 Columbia Drive, Amherst, NH 03031 Printed in the USA 08/2016 TJF 3K

Contact us: Ph: 800-999-3390 Fax: 603-886-3300 www.monarchinstrument.com sales@monarchinstrument.com